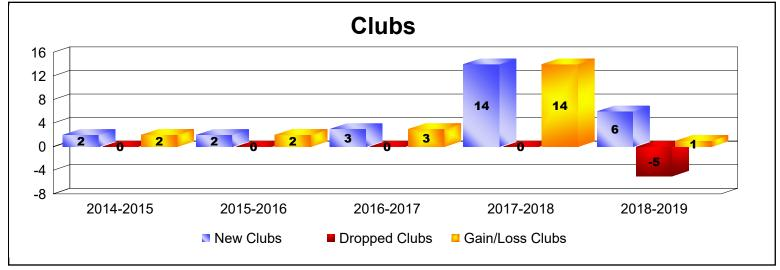
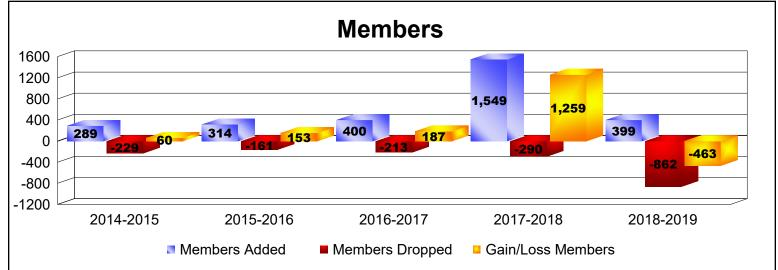
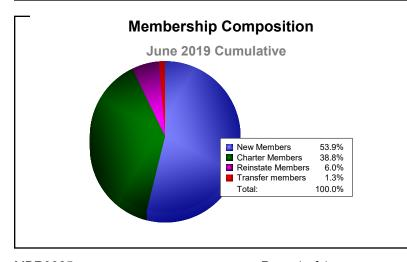
District 322 G

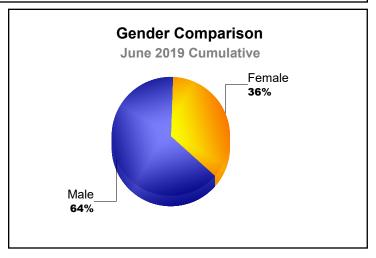
As of June 2019 Cumulative

Year	New Clubs	Dropped Clubs	Gain/ Loss Clubs	New Members	Charter Members	Reinstate Members	Transfer Members	Total Member Added	Total Members Dropped	Gain/ Loss Members
2014-2015	2	0	2	198	63	27	1	289	-229	60
2015-2016	2	0	2	197	113	3	1	314	-161	153
2016-2017	3	0	3	298	94	7	1	400	-213	187
2017-2018	14	0	14	1071	450	23	5	1549	-290	1259
2018-2019	6	-5	1	215	155	24	5	399	-862	-463
Average	5	-1	4	396	175	17	3	590	-351	239









MBR0065 Page 1 of 1 10/23/2019 1:29:21PM